# Jeann hetwork http://www.gDConf.com

Game Developers Conference<sup>®</sup> March 23-27, 2009 Moscone Center, San Francisco

1



002. KZ

# The PlayStation®3's SPUs in the Real World

A KILLZONE 2 Case Study

## Michiel van der Leeuw


Technical Director - Guerrilla Games

2

PLEASE MAKE A SELECTION OO1 KZ

# TAKEAWAY

- Things we did on SPUs
- What worked or didn't work for us
- Practical advice on using SPUs
- Some food for thought



3

- Firstly a post-mortem

003. X L -

002. KZ

7

- Talk about what we did and if we liked it

- I'll try to add lots of numbers, because I like it in other presentations

- Will try to put this into perspective

- So you can apply this to your own game



# **KILLZONE 2**

- Announced E3 2005
- Gold Master end 2008
- ~ 120 Average team size

4

• ~ 27 Programmers

#### Team:

- Peak 140 in Amsterdam, 50 at other Sony studios
- Average around 120

#### Coders (peak):

- 5 Network coders
- 9 Game coders
- 6 AI coders
- 7 Tech coders
- 27 Total



# KILLZONE 2

Franchise and engine goals:

- Cinematic
- Dense
- Realistic
- Intense

### Can SPU's help?

5

#### **Cinematic:**

- Movie-like quality in everything (animation, special effects)
- Make people forget it's a video game

#### Dense:

- Dense, lots of everything

#### - Over-the-top

#### **Realistic:**


- Not just from a graphics point of view
- Responds to player actions
- AI behaves logically

#### Intense:

- Frantic, lots of everything (see a pattern)

# **SPUs OVERVIEW**

- 6 x 3.2GHz of processing power
- General purpose instruction set
- 256KB local memory per SPU
  - No caches! Only local code •
- Very fast DMA in/out
- Libraries for scheduling



#### PLEASE MAKE A SELECTION 001 KZ

6

#### **Problems:**

ሌ

003. >

002. KZ

- Hard to program, especially at the start
- Lack of instruction of data and instruction cache difficult
- Basically impossible to use as a 'normal' core out of the box

#### Virtues:

- Truly parallel
- Incredibly incredibly fast
- DMA allows hiding of all memory latency

Difficult to unlock the power



002. KZ

7

# KILLZONE 2 SPU USAGE

	ŀ	
	•	
Í	l	

PLEASE MAKE A SELECTION 001 KZ

7

• Animation

003. >

002. KZ

2

M

К

μ

- Al Threat prediction
- Al Line of fire
- Al Obstacle avoidance
- Collision detection
- Physics
- Particle simulation
- Particle rendering

- Scene graph
- Display list building
- IBL Light probes
- Graphics post-processing

8

- Dynamic music system
- Skinning
- MP3 Decompression
- Edge Zlib
- etc.

### 44 Job types

- Per frame
  - ~ 100 physics objects simulated
  - ~ 600 image-based light probes
  - ~ 250 rays cast per frame
  - ~ 200 animations sampled
  - ~ 250 particle systems active
  - ~ 6 scene graph traversals
  - ~ 2000 graphics objects drawn
  - ~75 skinning batches

#### Notes:

003. X H

002. KZ

- Started out with simple stuff (skinning, particle vertices)
- Ditched fluid sim running on SPUs (artistic reasons, couldn't get it to look right)

#### Next up:

- Movie from game

2

H

К

μ

PLEASE MAKE A SELECTION 001 KZ

9



10

### Killzone 2 - SPU usage in cut scene

#### **On-screen:**

- Left side = PPU and SPU activity bars
  - Top is PPU
  - Below is six SPUs (Flickering due to bug in my code)
- Right side = SPU activity by job
  - Column 1: Name
  - Column 2: Job count

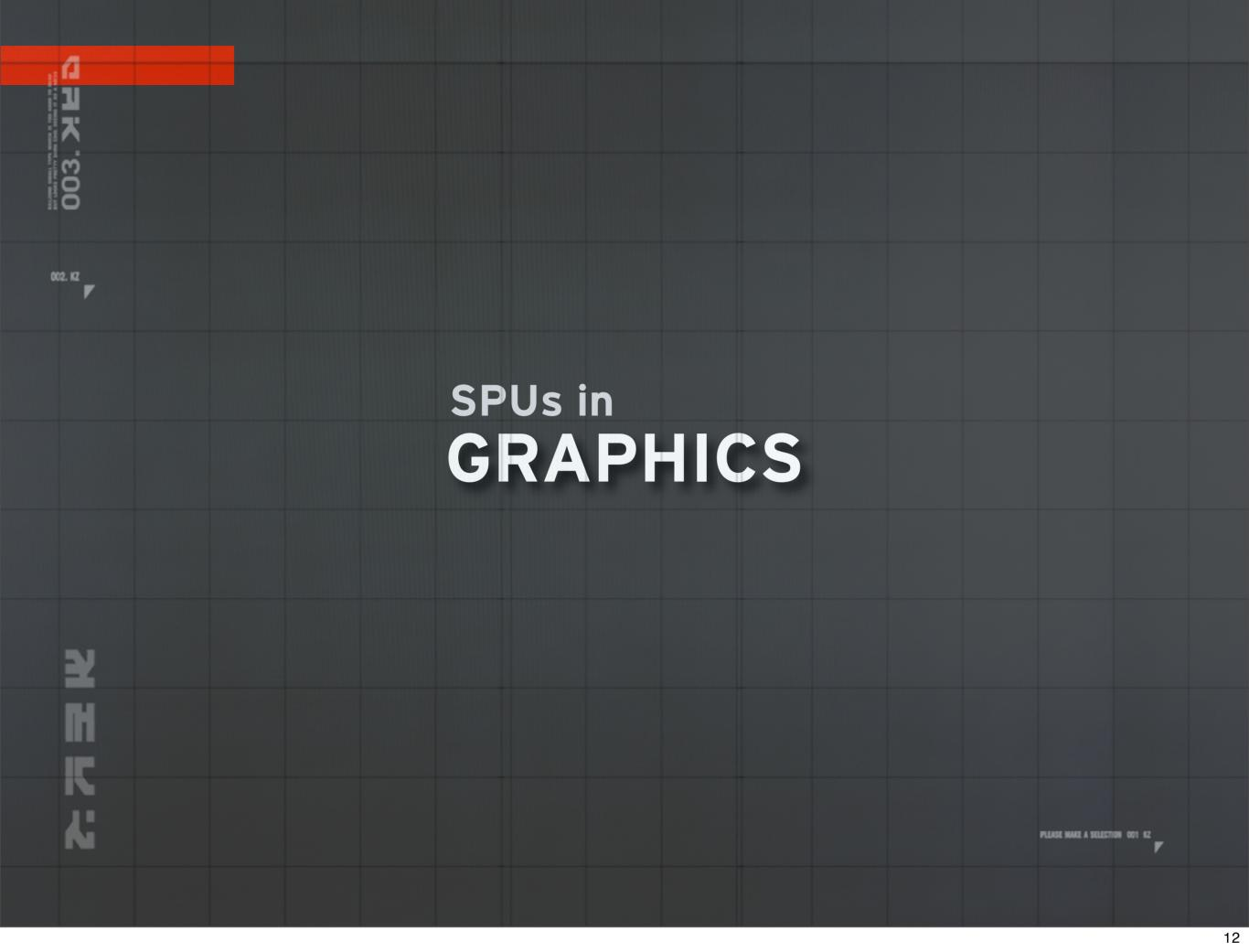
  - Column 3: Time taken in percentage of one SPU on a 30 Hz frame

#### Usage:

- Lots of different things
- Lots of jobs, about 1000
- This is still light usage, 1.5 SPUs used
  - Cut-scene
  - No AI or gameplay
  - Normally about 4 to 5 SPUs used

CPU Time		SPU Time			Graphics Stats		
Unknown	1.34%	- 47562B758347A06F		0.00%	FPS		30
SPU Sync	0.13%	- 47502B750347A00P		0.00%	GPU Stalled by CPU		1.705 ms
Al Manager	11.44%	Al LineOlFire		0.00%	CPU Stalled by CPU		9.667 ms
Game Logic	29.48%	Al. Obstacle Avoidance		0.00%	CFU Stalled by GFU		9.007 ms
Script	1.70%	Al Cotstatiae Notation		0.00%	GPU Time		
Physics	2.49%	A A Terrainveappearance		0.00%		1.2x/	29.06%
Representation	15.99%	Anim.EdgeAnim	69	7.66%		2.3x1	27.99%
Draw	12.18%	Anim.Skinning	29	17.50%		2.9x/	10.11%
HUD	0.47%	Gfx.DecalUpdate	1	0.02%	Post process		20.63%
Sound	0.43%	Gfx.LightProbes	192	3.78%	Total Time:		87.78%
Profile HUD	25.34%	Gfx.PB.DeferredSchedule	1	0.26%	GPU Stall		5.11%
GPU Sync	29.01%	Gfx.PB.Forward	2	2.93%	and the second se		
Total Time	44,48%	Gfx.PB.Geometry	1	4.11%	Prims / Tris		
Food Find		Gfx.PB.Lights	1	0.81%		569 /	612.498
		Gfx.PB.ShadowMap	3	1.35%	Prime	1/	64
Particles		Gfx.Particles.ManagerJob	1	3.10%		137/	198.765
Update Time	0.054 ms	Gfx.Particles.UpdateJob	110	14.02%		288 /	402.715
Finish Wait Time	0.004 ms	Gfx.Particles.VertexJob	69	10.39%	Effects	1437	10.954
Finish Time	0.589 ms	Gfx.Post.BloomCapture	12	2.81%	Memory Stats		
Post Update Commands	45	Gfx.Post.Bioomintegrate	8	1.52%	Pushbuffer Size		0.14 MB
Systems (upd./vis.)	29/ 68	Gfx.Post.DepthOfField	64	33.39%			
Memory usage	0.38 MB	Gfx.Post.DepthToFuzzy		0.00%	Pushbuffer High VRAM Free		0.18 MB 20.78 MB
Sounds		Gfx.Post.Downsample	29	0.61%	Host Free		50.47 MB
Sounds (playing/audible)	24/ 2	Gfx Post. GrainWeight	1	0.51%	Heap Free		136.92 MB
Streams (current/max)	2/ 7	Gfx.Post.HBlur	37	2.41%	Render Mem Stalls		130.92 MB
ou danis (carrent nak)		Gfx.Post.ILR	1	0.63%	Render Mem Used		8.50 MB
Physics		Gfx.Post.Modulate	27	1.41%	Render Mem Waterma	w.	8.50 MB
Max memory	4.06 MB	Gfx.Post.MotionBlur	48	8.69%	Neliger well watering	11	0.00 MD
Instance memory	2.18 MB	Gfx.Post.Unlock	1	0.00%	Main RAM		101.00 MB
Allocations		Gfx.Post.Upsample	108	9.46%	Physics		2.85 MB
Total objects	114	Gfx.Post.VBlur	45	3.67%	Collision		2.51 MB
Vehicles in World	0	Gfx.Post.Vignette	1	1.18%	Sound		18.74 MB
Raycasts	45	Gfx.Post.Zero		0.00%	Mesh		21.92 MB
		📕 Gfx. Scene. Portais	4	3.83%	Graphics		6.89 MB
Script		📕 Misc.Decompression		0.00%	Animation		26.22 MB
Max memory usage	1.89 MB	Physics.Collide	4	3.37%	Texture		1.56 MB
Total memory usage	1.07 MB	Physics.Integrate	4	3.85%	Shader		1.91 MB
SVO memory usage	0.11 MB	Physics.KdTree	12	6.92%	Al Data		5.09 MB
Game max memory usage	1.65 MB	Physics.Raycast	6	0.85%	Various		3.33 MB
Game memory usage	0.96 MB	Snd.Amadeus		0.00%	Waste		7.43 MB
Menu	and the second second	Snd.MP3.Stereo	2	2.30%	Total		99.30 MB
	1.99.110	Snd.MP3.Surround	1	3.75%	Main RAM Bins		98 / 101
SVO memory usage Script cache size	1.86 MB 0.00 MB	Snd.NextSynth	12	0.95%	Statements where		
Surpt caute size	0.00 MB	Snd.Reverb	12	3.46%	Video RAM		190.04 MB
Game Logic	Contraction of the	Total Time	918	161.49%	Mesh		14.63 MB
Active Humanosta		and the second se			Texture		170.24 MB
Sleeping Humanoids	0				Waste		1.80 MB
		the second se	1 -		Total		186.68 MB
Al					Video RAM Bins		137 / 139

### Killzone 2 - SPU usage in cut scene



#### **Presentation overview**

- Take a look at different areas

- Graphics
- Game code

- **Purpose:** Make dynamic objects blend in with lightmaps of environment
- ~ 2500 static light probes per level
  - Created offline during lightmap rendering
  - Stored as 9x3 Spherical Harmonics in KD-tree
- When object needs to be lit by light probes
  - A job is added to sample lighting for that object
  - Blend four closest light probes
  - Rotate result into view space
  - Create 8x8 spherical mapped texture for sampling

13

#### Notes:

K .000

002. KZ

- Will explain with pictures to make it clear
- Sounds expensive, but it's not too bad
- Do roughly 600 light probes per frame (13% of one SPU)
- Sometimes more

ł

H

R

Ľ

- Multiple probes per object (legs, torso, arms), never bothered to optimize



Light probe placement in world



Light probes around a dynamic object



Blended light probe at object's position



### Blended probe sampled in texture space

#### Notes:

- This is actually fake

- This is a latitude-longitude map

- In-game is spherical map

- But this seemed to explain better by the artist



### Final shot with lightmaps and light probes

#### Notes:

- This is the final scene as you see it in-game

- Or on TV, in this case
- Or on PlayStation®Network, soon
- Can you see what is


LightmappedLit by light probes?



### Base scene, no light probes, no textures

#### Notes:

- Light probes replaced with single white probe
- All dynamic objects and destructibles are lit with probes
- Only floor is static in this case



### ...add light probes sampling and sunlight

#### Notes:

- All lighting and directional information in shadow is light probes
- Blend of sun light and light probes 'pull' the scene together



### ...add textures

Notes:

- Textures add less 'feeling' than lighting

CINEMATIC - Because you forget it's a game, objects don't "pop out" of the scene

# **PARTICLE SIMULATION**

- We're quite particle heavy, per 30 Hz frame: ightarrow
  - ~ 250 particle systems simulated
  - ~ 150 systems drawn •
  - ~ 3000 particles updated ullet
  - ~ 200 collision ray casts
- Difficult to optimize for multi-core  $\bullet$ 
  - System had grown feature-heavy over time ۲
  - Had to refactor in-place, incremental steps ullet
  - Code was quite optimized, but generic C++ ullet

PLEASE MAKE A SELECTION 001 KZ

22

Memory accesses all over the place ullet

#### Notes:

Н

R

አ

003. **>**I

002. KZ

- A lot of our look comes from effects
- Particles very key to our look
- Not designed for PlayStation®3! Like, really...

#### Features:

- Geometry/mesh particles
- Collision particles (ray casts)
- Recursive system (impact causes new particle system)
- Attach sounds
- Lots of curves and tweakability

#### You:

- Everyone has one of these hideous beasts in their code somewhere

# **PARTICLE SIMULATION**

•	System was refactored for SPUs in four steps					
	<ol> <li>Vertex generation</li> <li>Particle simulation inner loop</li> <li>Initialization and deletion of particles</li> </ol>	(~2	month) month month	s)		
	4. High-level management / glue	(~4	month	s)		
•	<ul> <li>Everything now done on SPUs except</li> <li>Updating global scene graph</li> <li>Starting &amp; stopping sounds</li> </ul>					
•	Had "Learning Experience" written all over	it				
			PLEASE MAKE A SELECTIO	1 001 KZ		

23

#### Steps:

H

K

Ľ

r.

003. X L

002. KZ

7

- 1. Simple, vectorised when moved as well
- 2. Also quite straightforward, particles already configured, just need simulation
- 3. Tough, had to read all artist curves, tweaks, variable-sized arrays, linked lists, etc. (data all over the place)
- 4. Elite, had to remove memory allocation altogether, difficult edge cases
  - But definitely the biggest win, SPU pain caused us to do stuff 'the right way' which in the end helped

#### Notes:

- Now runs almost completely on SPUs
- Almost zero PPU overhead left
- And many many times faster than old version
  - SPU memory locality = cache locality
  - Custom memory allocator
- Every time we made it faster, the artists started using more of it
  - Requiring us to further optimize
  - Because we liked the look it gave us
- "Incremental" was the keyword
- Learning experience because we learned how memory-bound we really were, but never knew

# **CODE STYLE DIFFERENCE**

### **PPU Version**

- Single-threaded
- Malloc & free
- Pointers to objects
- Input control curves ightarrow
- Raycasts during update
- ~ 20ms update on PPU

### **SPU Version**

- Heavily parallel
- Linear memory block
- Embedded objects
- Sampled lookup tables
- Queues raycast jobs
- < 1ms update on PPU</p>
- ~ 15ms update on SPUs

### **20x Less PPU overhead!** Incredible amount of work

#### Notes:

- First looked more like game code than engine code
- Turned into lean and mean, memory-local system
- Forced to change it by SPUs architecture, but don't regret it in the end

#### **Performance:**

**K .200** 

002. KZ

2

H

К

Ľ

- Optimized a lot along the way

24

PLEASE MAKE A SELECTION 001 KZ

- Final system now runs faster on SPUs than same code on PPU
  - DMA hides memory latency
- Runs faster on Intel Xeons as well (no longer fall off D\$)

### PARTICLE SIMULATION



### Example movie

#### Notes:

- Explosions in presentation are cool

- Higher budgets than the actual game (3x higher)

#### At peak:

- 1700 particle emitters

- 1100 visible systems

25

- 120% of an SPU for update
- 110% of an SPU for vertex generation

#### Future:

- Code is fairly unoptimized, with optimization it'll probably run in-game

#### DENSE & INTENSE - This is a large part of what makes everything so over-the-top, in your face

- Effects done on SPU
  - Motion blur ullet
  - Depth of field ullet
  - Bloom lacksquare
- SPUs assist the RSX with post-processing
  - RSX prepares low-res image buffers in XDR 1.
  - 2. **RSX** triggers **interrupt** to start SPUs
  - 3. SPUs perform image operations
  - 4. RSX already starts on next frame
  - 5. Result of SPUs processed by RSX early in next frame
- Improved version available in PlayStation®Edge 1.1!
- Similar (but different) approach in PhyreEngine now! ightarrow

#### Notes:

003. X L

002. KZ

3

H

IC.

Ľ

- Moved some work normally done on RSX to SPUs
  - 20% on RSX was too much
  - Freed up to draw more geometry/lighting
- Ported only the low-res effects
  - SPUs not fast enough for full-res effects (for us)

4pm talk on PhyreEngine that uses SPU-assisted RSX-post processing

- Room 3002, West Hall, called "Deferred Lighting and Post Processing on PlayStation®3"
- Different tradeoff, may suit you better
- Two techniques now available to all 3rd parties!

		RSX Time	SPU Time	Quality
Comparison	RSX	20%	0%	Medium
• @ 30 Hz	RSX + 5 SPUs	14%	12%	High

•	<ul> <li>SPUs are compute-bound</li> <li>Bandwidth not a problem</li> <li>Code can be optimized further</li> </ul>	
	<ul> <li>Our trade-of: RSX vs. SPU time</li> <li>SPUs take longer</li> <li>But SPUs look better</li> <li>And RSX was our bottleneck</li> </ul>	
		PLEASE MAKE A SELECTION COI KZ

27

Notes:

- Top line is the RSX, bottom SPUs

- SPUs are slower

ł

H

K

Ľ

003. X H

62. E

- At time of Killzone 2 shipping, Edge is faster!

- Dropped in at last moment

- SPUs have higher internal precision
- Dropped in late in the day (everybody was optimizing)
- IGN picked up on it (preview vs. review code)
  - Some of the quality itself

- Most of it the tweaks done with the extra budget (increased light map resolution, detail textures, etc.)



### Input quarter-res image in XDR

Notes:

- Output from deferred renderer after MSAA resolve

- 640x360

- No visible motion, quite static



### Input quarter-res depth buffer

Notes: - Depth buffer at 640x360

### Input quarter-res 2D motion vectors

#### Notes:

- Projected 2D motion vector

- Written out to a rendertarget in deferred pass

# **BLOOM + LENS REFLECTION**

- Takes roughly 13.1% of one SPU
- SPUs do
  - Depth-dependent intensity response curve
  - Hierarchical 7x7 gaussian blur (16 bit fixed point)
  - Upscaling results from different levels
  - Internal Lens Reflection (inspired by Masaki Kawase)
  - Accumulating into results buffer

#### Notes:

- First effect we ported, most linear

- 2.6% of five SPUs

ł

ሌ

003. 21

002. KZ

- Repeated downsample until 1/64th buffer size

- Accumulate into premultiplied alpha compositing buffer

PLEASE MAKE A SELECTION 001 KZ

# **MOTION BLUR**

- Takes roughly 9.5% of one SPU ightarrow
- Input ightarrow
  - Quarter-res image from deferred renderer ullet
  - Sixteenth-res 2D motion vector ullet
- Steps: ightarrow
  - Blur motion vectors (dilation) ullet
  - Blur image along motion vectors (8-tap point samples) ullet

32

- Combine blurred image with source ullet
  - Use motion vector amplitude as alpha
- Low-motion areas are unaffected (alpha = 0) ightarrow

#### Notes:

- Second effect we ported
- 1.9% of five SPUs

H

R

ሌ

003. ¥

002. KZ

- Worried about texture sampling
- Ended up not doing bilinear filtering
  - Filtering on SPUs is very expensive
  - Looks more grainy
  - - Exactly what we wanted!
    - Nice artifacts may stay
- Leaves static parts untouched

# **DEPTH OF FIELD**

- Takes roughly 23% of one SPU ightarrow
- Input ightarrow
  - Quarter-res image from deferred renderer ullet
  - Quarter-res depth buffer lacksquare
- Samples image in floating point ightarrow
  - 36 jittered disc point samples ullet
    - Much more than the 8 bilinear samples on RSX!
    - Got rid of all banding / stair-stepping
  - Weighted by 'fuzziness' value based on focus point ullet

PLEASE MAKE A SELECTION 001 KZ

33

#### Notes:

- Last effect we ported
- 4.6% of five SPUs

2

H

K

μ

003. 21

002. KZ

- Never thought it would work
  - But ended up being biggest success!
- The point samples are cheap
- So we could do a lot more!

#### Quality:

- Quality of effect determined largely by radius of circle of confusion
- Less by sampling quality
- The 36 jittered samples were a test
- But looked so good we kept them in

#### Edge bleeding:

- Intricate sampling methods to avoid edge bleeding
  - From background to foreground
  - But heavily blend front-to-background
- See Edge code



Image before post

Notes:

Putting it all togetherImage without post

### Image generated on the SPUs (bloom, DoF, motion blur)

#### Notes:

- Result of all of the SPU jobs combined
- Quarter-res premultiplied alpha format
- Only areas affected by post-processing are present

#### Visual:

- Motion blur: Actor at front

- Bloom: Sunlight
- Depth of field: Gun is out of focus (it actually always is, too bad for the detail)



### **Composited image**

#### Notes:

- Final image as composited by the RSX

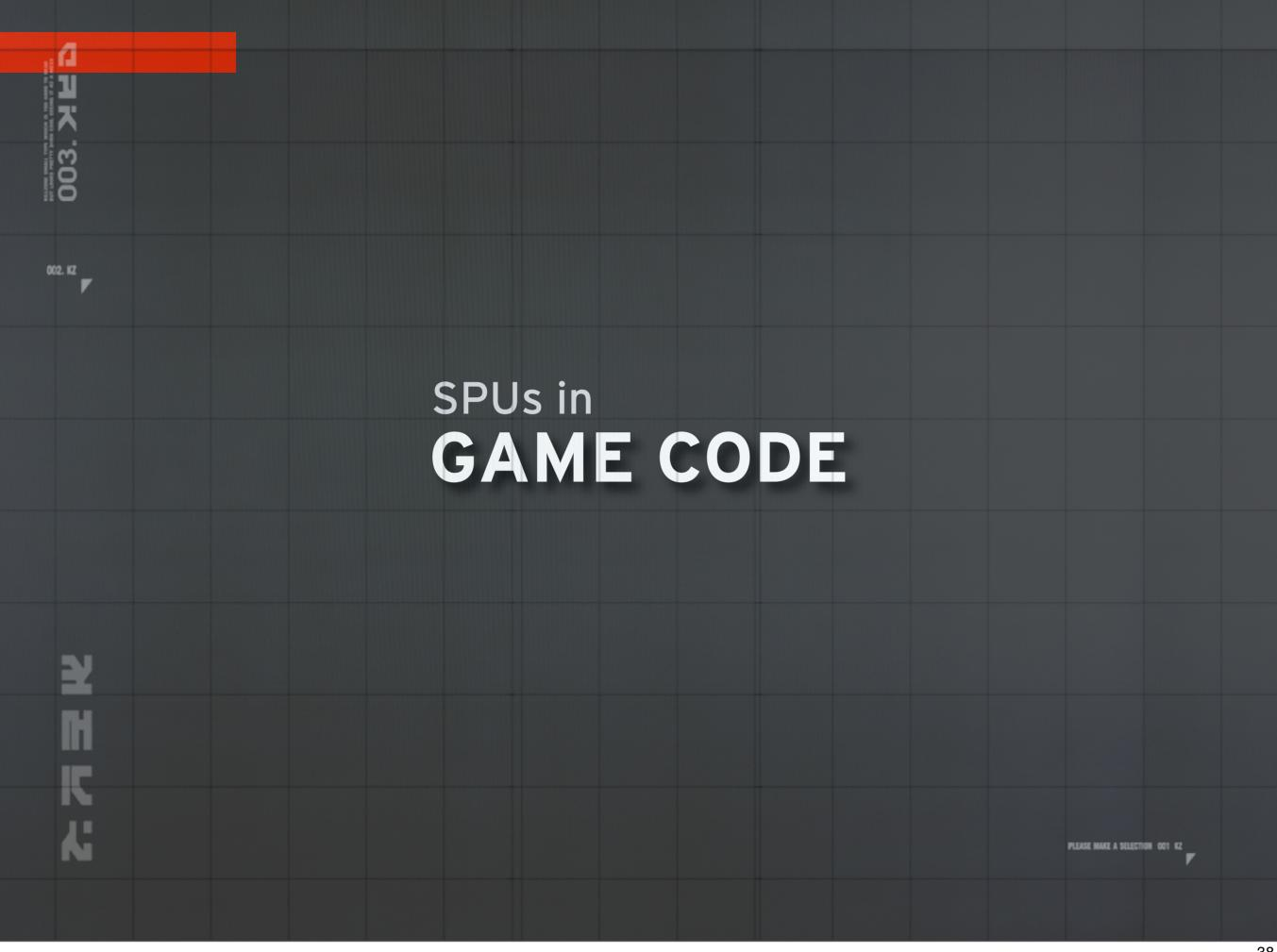
- Blending the out-of-focus and blurry areas in

### **IMAGE POST-PROCESSING**



### Input quarter-res image in XDR

CINEMATIC - All of these techniques come directly from film. If we hadn't done them on SPUs we may not have been able to do them at this quality



#### Notes:

- Enough graphics

- On to game code, the most difficult area to use SPUs

## **ANIMATION SAMPLING**

- Using Edge Animation (in PS3 SDK)
  - Our extensions for IK, look-at controller, etc.
- Work per 30 Hz frame
  - ~40 animation jobs
  - ~200 animations sampled
  - Less than 12% SPU time on one SPU
  - Was ~20% PPU time with our old code!

### Edge Animation Is FAST!

PLEASE MAKE A SELECTION OO1 KZ

Notes:

003. <del>X</del>I

002. KZ

ł

Ľ

- Used to be bottleneck on PS2 and on PPU

- Very heavy on animation

- Blending dozens of animations (2 to 50 per humanoid)

- Large part of Edge Animation design inspired by our requirements

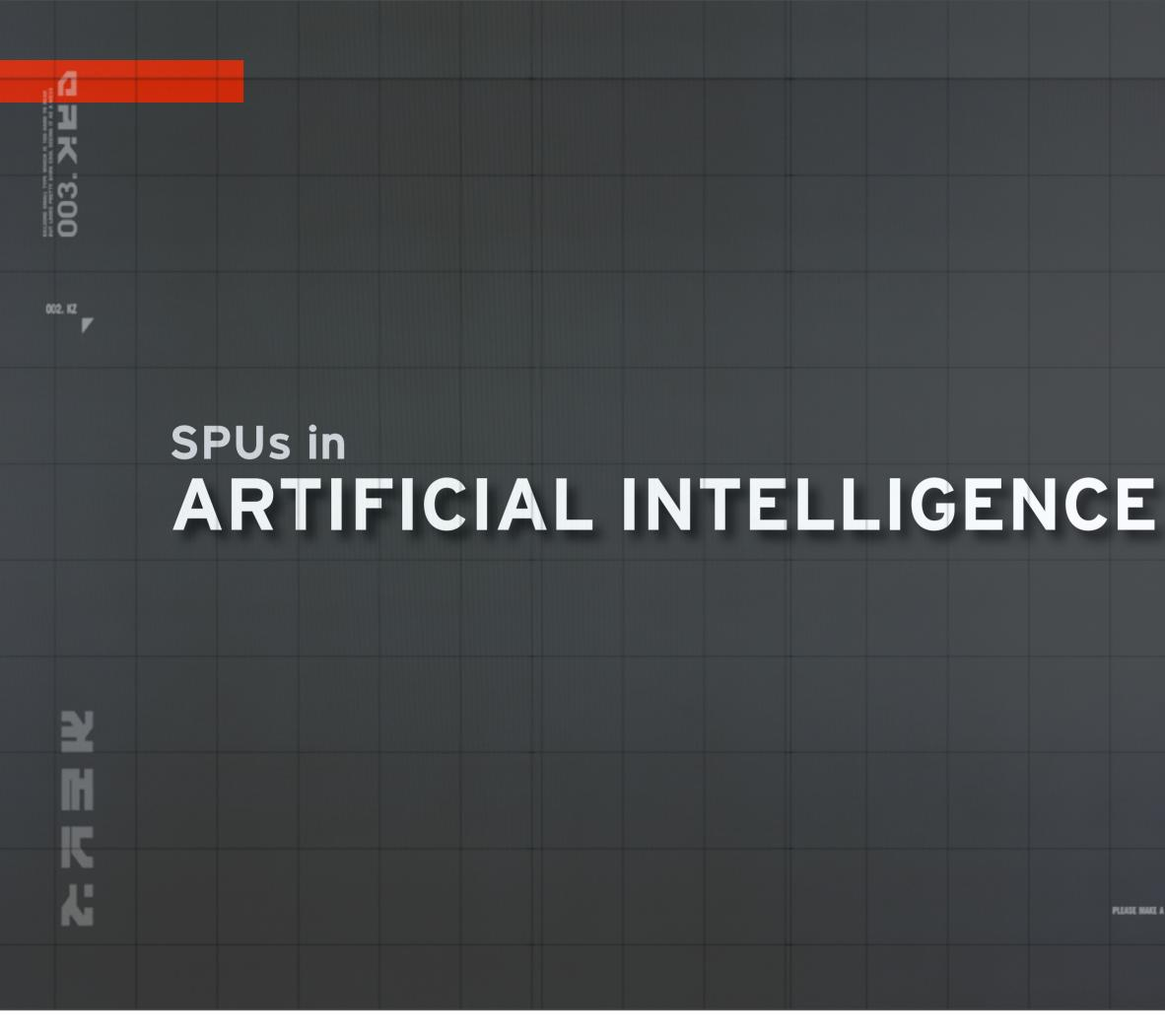
- High-level animation code still a bottleneck

39

#### Advice:

If you have animation sampling showing up on PPU
 Use this, it's *incredibly* fast

REALISTIC - We require hundreds of animations to make the characters stick to the ground, move realistically. Animation is key to this, and with it performance



PLEASE MAKE A SELECTION OO1 KZ

#### Notes:

- That's largely it for game code

- We also do raycasts from game code

- Says something about what we can use SPUs for

- Very difficult to use SPUs in pure logic code

- Also felt it wouldn't give us much to focus there

- Didn't suit our franchise needs

40

## WAYPOINT COVER MAPS

#### Killzone 2's cover maps are waypoint-based ightarrow

- Each waypoint has a depth cubemap ۲
  - Generated off-line in pre-processing step
- Allows line-of-fire checks between waypoints
- This is how the AI understands the environment ullet

PLEASE MAKE A SELECTION 001 KZ

41

#### Suitable for SPUs ightarrow

- Small data size (compressed cubemaps)
- Very compute-heavy  $\bullet$
- Can DMA waypoint data around easily ullet

#### Notes:

- The AI in Killzone 2 'sees' based on waypoints
- Levels are populated with thousands of waypoints, divided into zones

#### **Reasoning:**

003. X L

002. KZ

2

H


R

አ

- Allows reasoning about tactical waypoint positions
  - Can a person standing on waypoint A see me if I'm on waypoint B?

    - How can I plan a path from A to B without somebody on waypoint C seeing me?
- Large problem space to search
- But allows intelligent behavior
  - More checks than we could ever do before

### WAYPOINT COVER MAPS



### Example waypoint cover map

#### Notes:

- White areas are closeby
- Red area is player position
- Depth compressed to 6 bits
- Less detail in floor/ceiling than walls

- Tried all sorts of novel compression techniques on cubemaps
  - FAIL
  - Simple solution worked best

Visual:

- Small hallway, so lots of closeby walls
- Dark area looks out into room in camera-facing direction

### WAYPOINT COVER MAPS

Lik dire dire direktion frameriken direktion d

### Example waypoint cover map

- **Example:** You hide behind cover
- **Result:** Al searches for you, suppressive fire...
  - How? (Killzone AI doesn't cheat! - that much)
- Al remembers time and waypoint of last contact  $\bullet$ 
  - Mark waypoints where threat could move to  $\bullet$
  - If waypoints are visible then remove from list ullet
    - i.e. you can see waypoints and threat is not there!
  - If waypoint list grows too long, then stop expanding ullet
- If threat's predicted position is a small set then  $\bullet$ 
  - Based on how Al's brain is configured... ullet
    - ...attack position or search based on possible location

44

#### Notes:

- (run through slide first)
- AI doesn't cheat

2

H

K

μ

003. <del>X</del>I

002. KZ

- We don't tell it the player position, ever

lacksquare


- (though game scripters may cheat...)

#### How this works:

- When an AI loses sight or sound of a threat
  - At start of AI update, fire max 4 jobs (one for each 'lost threat')
  - Process current set of possible positions
  - Scan all waypoints in this list to see if the player is visible there
    - If found -> threat found!
    - If not, expand adjacent waypoints to see which ones are visible
  - Result is:
    - Possible location list
    - Fed back into the AI planner and 'brain'

#### **Deals with:**

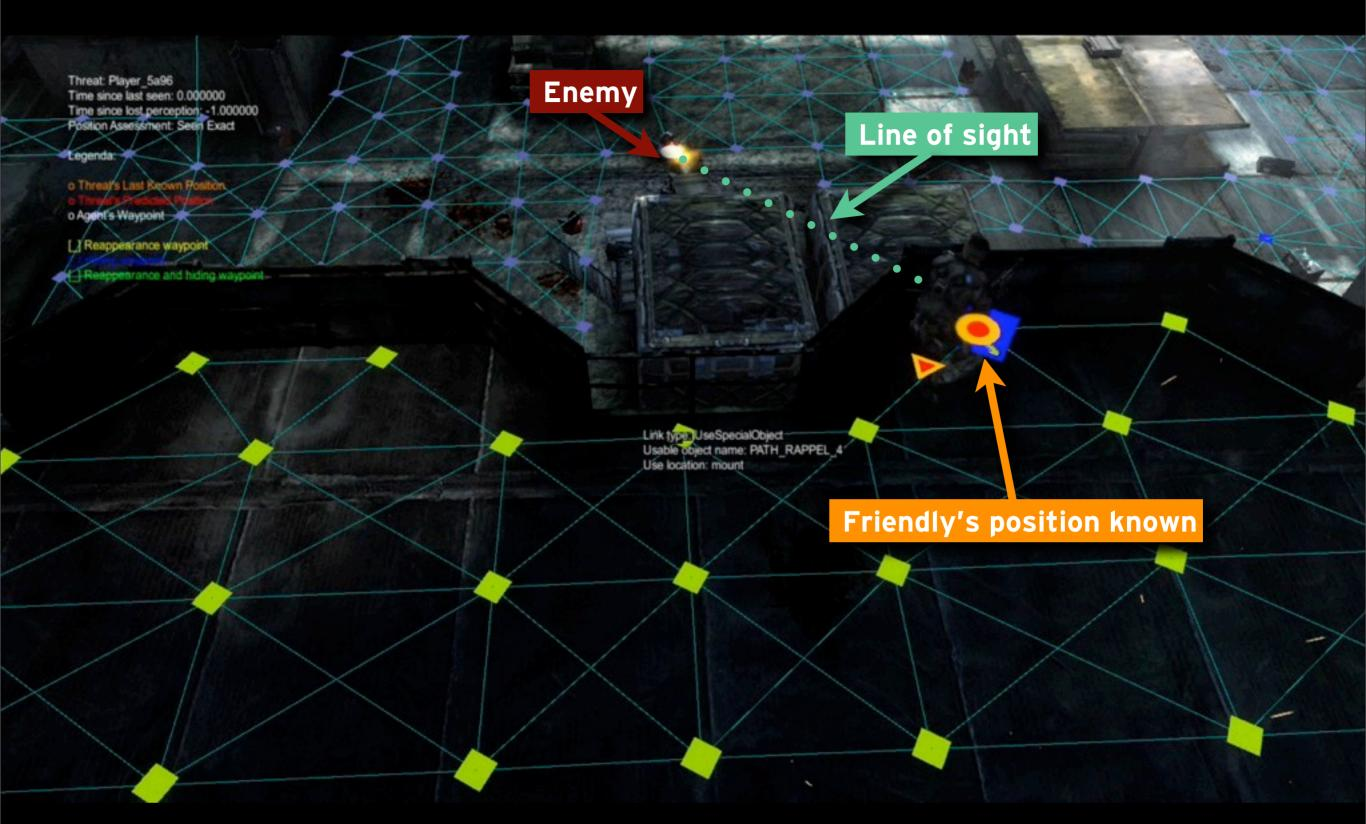
- People running into a building
- You hiding behind cover and standing up to shoot
- People inside a building shooting out of windows, etc.



### Threat Prediction using SPUs and cover maps

#### Notes:

- Part of Killzone 2 demo level
- Warehouse section
- Green = waypoint grid

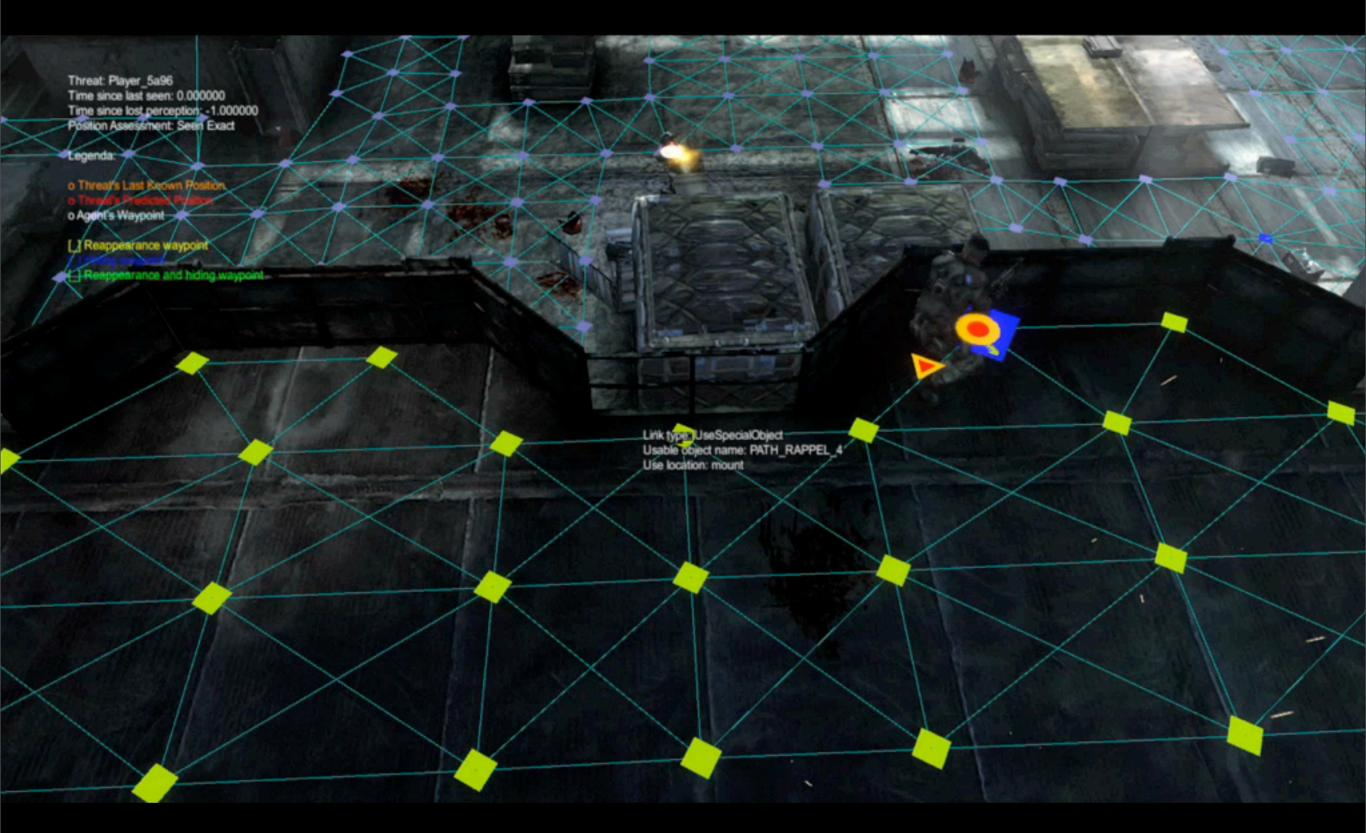


Encounter between enemy and friendly

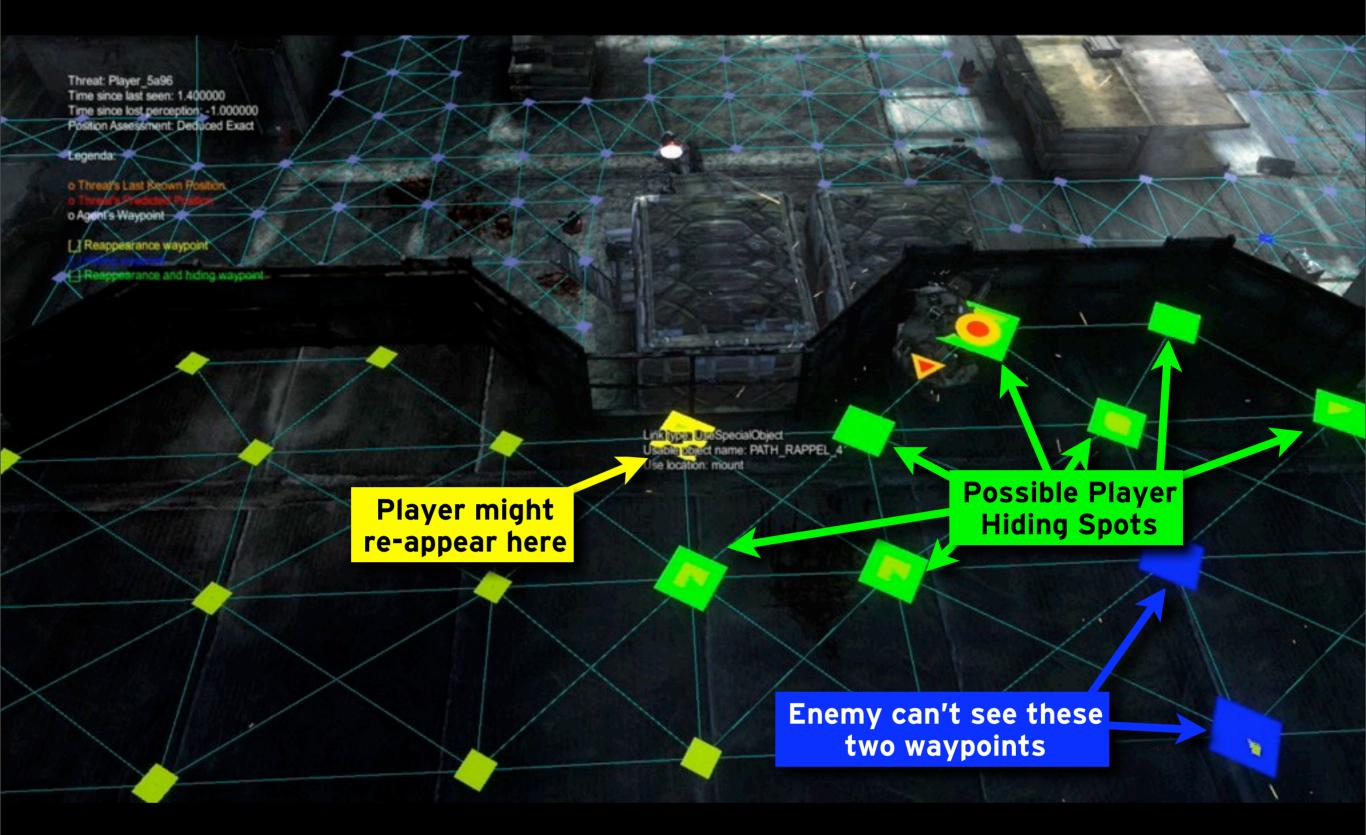
#### Notes:

- Immediately engaged by enemy

- Knows player position




Player enters cover position



### Player enters cover position

#### Notes:

- Re-appearance waypoint is very important, good place to shoot!
- Helghast shoot at windows, etc. to pin you down
  - NOT pre-programmed! Adjusts to your actions!



Enemy looking for player

- **Problem:** Al agents running into each other's line-of-fire ightarrow
- Solution: Line-of-fire annotations
- Each Al agent publishes 'hints' ightarrow
  - Calculate which waypoints may be in my line-of-fire ullet

PLEASE MAKE A SELECTION 001 KZ

50

- Published as 'advice' for other entities ullet
- Most AI tasks use this advice in path planning ullet
- SPU does many tests ightarrow
  - Each line-of-fire against each waypoint link ullet
  - Tapered-capsule vs. tapered-capsule ullet

#### Notes:

K

ሌ

003. X L

002. KZ

- Challenge to make AI look believable in dynamic situations
- Standing in your or their friend's line of fire is STUPID
  - Breaks all immersion

#### Approach:


- For each entity engaged in combat
- Check current threat and see which waypoint links lie in the line of fire
- Hints are in the form "don't stand here or be shot in the head, KTHXBYE"

#### **Result:**

- Flanking, walking around enemies engaged in battle
- Behavior is 'interpreted' by humans as being more intelligent



Two friendlies engaging a foe



### Capsule indicate Line of Fire



### Red links = In line of fire of upper NPC

**REALISTIC & INTENSE - Our AI code on SPUs allow the AI agents to act realistically** 

The most intense battles in our game are the ones where the AI is chasing you, hunting you down, responding to you.

It doesn't become just another pattern-matching game. These guys can be tough as nails, because they're smart.



me a

# **PUTTING IT ALL TOGETHER**

	l	
	H	
	ζ	
	Ľ	

PLEASE MAKE A SELECTION OOT KZ

54

## SCHEDULING

- Almost all SPU code we have are jobs ightarrow
  - Many different job managers (middleware) ullet
  - Managed by own high-level job manager ullet
    - Manages the other job managers / workloads •
    - Easy to write your own, or grab somebody else's ullet
- High-level scheduling hardcoded in main loop ightarrow
  - Use barriers, mutexes and semaphores sensibly
  - Could use generalization, but good enough for now ullet

PLEASE MAKE A SELECTION 001 KZ

55

None of this is rocket science, just work ightarrow

#### Notes:

H

K

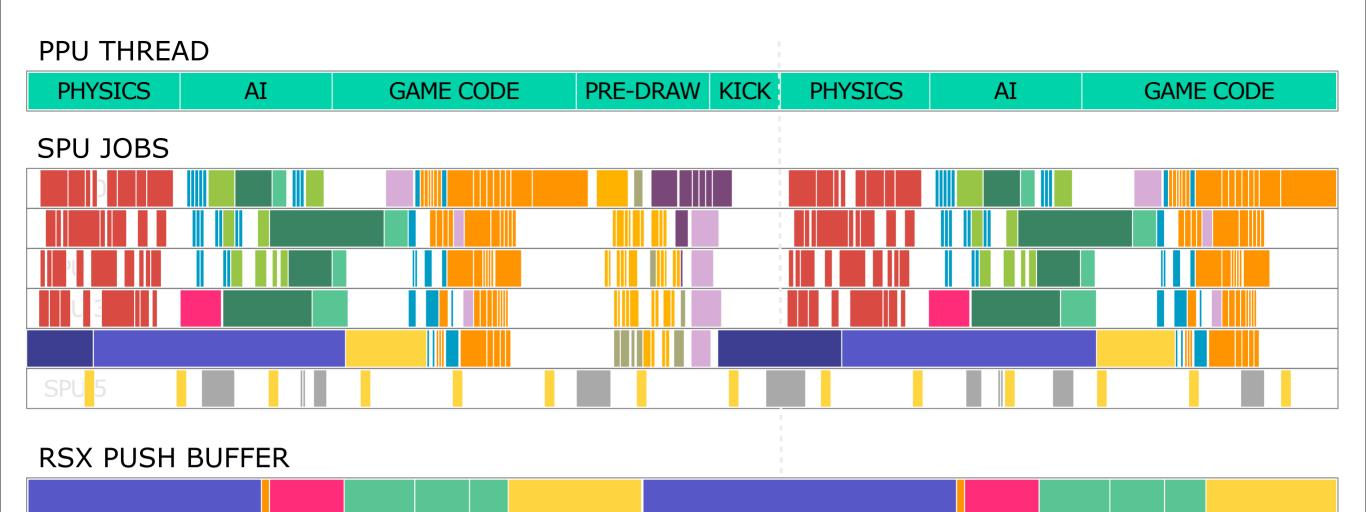
Ľ

003. X L

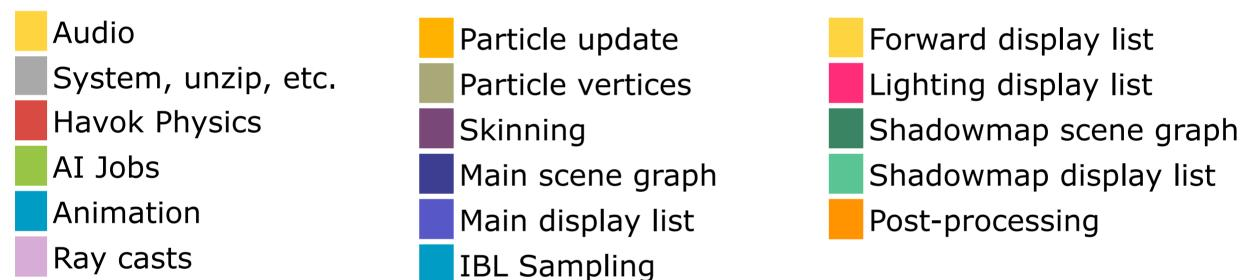
002. KZ

- High-level scheduling decisions done by hand
- Point of this all is that we had ideas on how to over-engineer it
- But under-engineering works fine and it probably won't change
- Pick whatever suits you best

- PPU and SPU can both add jobs to the queue



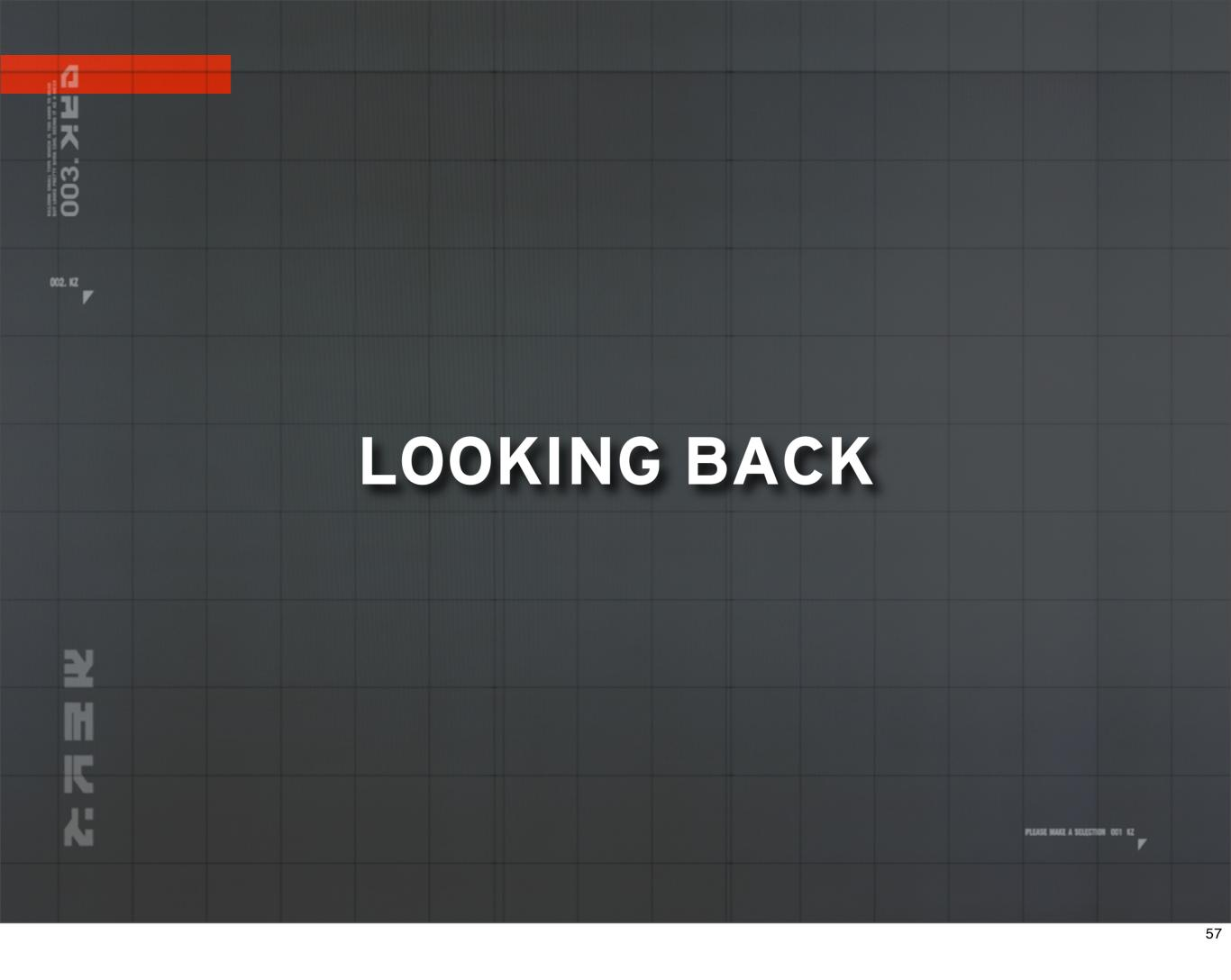
### LEGEND



### **Buildup is roughly:**

- draw SPU6 audio background jobs, audio encoding, nextsynth
- draw other background jobs, decompression
- show AI kicking off logic jobs, picking up the results in the same frame
- show monolithic Havok block with one SPU unclaimed
- show animation jobs starting during the game update

- show PPU draw activity
- show skinning jobs starting
- show particle results being picked up on PPU
- while PPU continues, SPU starts firing off particle draw jobs
- main scene graph query begins
- query continues while particle and skinning jobs run
- when query is done, the transparent, lighting and normal geometry jobs start
- the lighting job fires off a few extra scene traversals for shadowcasting
- the geometry job fires off hundreds of lightprobe jobs
- a few shadowmap scene graph queries end and start a shadowmap displaylist builder job
- the SPU post-process jobs are added later in the frame
- this concludes all of the data that needs to be done in the frame



## RESULTS

- SPUs cost us a lot of development time
- But our code is now future-proof
  - Scales well to many cores
  - Built a toolset so we can continue this path
- Supported our franchise values
  - Cinematic
  - Dense
  - Realistic
  - Intense

**R** 

003. X.L.

as a

58

PLEASE MAKE A SELECTION OD1 KZ

## WHAT WE DID (WRONG)

- We started off re-writing a lot of stuff for SPUs
  - Special SPU versions of code
  - Minimalistic, mirrored equivalents of old structures
- Huge amount of code and data duplication
  - Difficult to develop, maintain and debug
  - Massive waste of time! Reverted it all!
- Learned how bloated our data structures were
  - And how lean they could be

We first found it hard to optimize our code for SPUs because our data structures were full of pointer indirections and virtual functions. They were not friendly to the SPU's hardcore local memory scheme. We also had this feeling that you had to have all your data structures for SPUs really, really optimized.

So we ended up doing what many others did and that was creating special code for SPUs that worked on simplified data structures, derived from the bloated data structures we had. This ended up as a lot of double bookkeeping and special-case code that was hard to maintain, ugly, often incompatible, and just a bad idea.

PLEASE MAKE A SELECTION 001 KZ

59

We reached some sort of mentality shift at some point when we started to notice we could actually compile our entire engine for SPU's - even if it wouldn't run, we could at least parse the data structures and use them directly on SPUs. So we took another good look at our data structures, and started optimizing them.

#### - AI coders:

Ľ

003. ¥

002. KZ

- difficult to find these tasks that have small domain and large loops
- was relatively easy, not too complicated
- hard to find code whose design fits the SPUs and even worse to change design

#### - Failed

- A\* planning in parallel (now ported to SPU for new game, but only on one SPU)

## WHAT WE DID (RIGHT)

- All header files cross compile for PPU and SPU
  - Many data structures simplified and 'lowered'
  - Low-level code is cross-platform inline in headers
- Code and data structures shared
  - DMA high-level engine classes to SPU and back
  - Use C++ templates in SPU code
- We try to treat them as generic CPUs and spend our time making generic optimizations, debugging tools, etc.

PLEASE MAKE A SELECTION 001 KZ

60

#### Notes:

K

Ľ

003. <del>X</del>I

002. KZ

- This was a big mind-switch

- In the end SPUs are not 'just another core'

- But it helps if you try to squint your eyes and treat them as one as much as possible



ce.a

# RECOMMENDATIONS

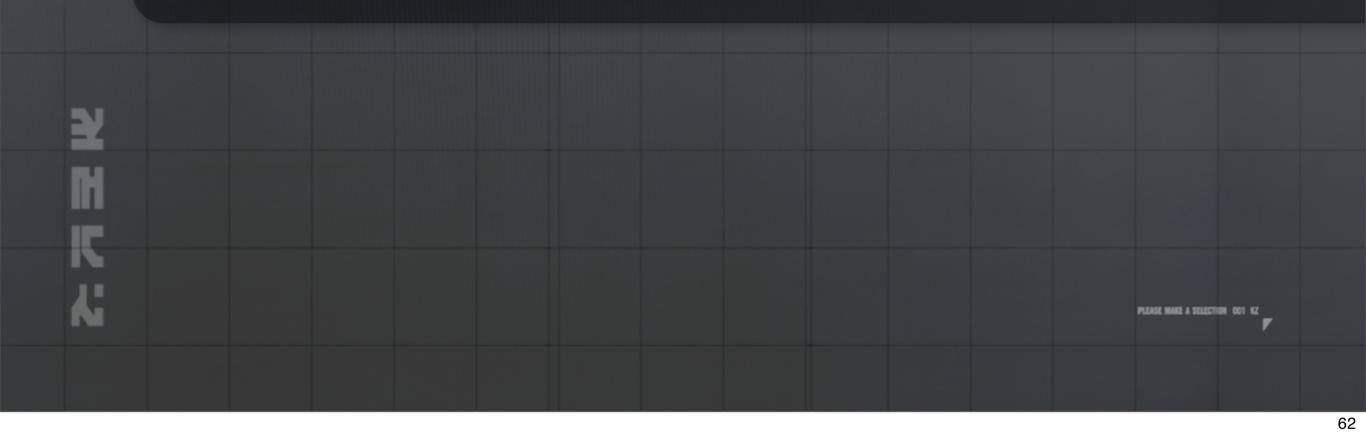


PLEASE MAKE A SELECTION OO1 KZ

61

## **INVEST IN THE FUTURE**

- The future is memory-local and excessively parallel ightarrow
- SPUs are just one of these 'new architectures' •
- Optimize for the concept, not the implementation  $\bullet$
- Keep code portable, maintain only one version ullet
- Keep time in schedule for parallelization of code



#### Notes:

- GPGPU, Larrabee, etc. all work well with similar algorithms

#### Side-notes:

003. X H

002. KZ

- SPUs wouldn't have been so difficult if the PPU would have been faster

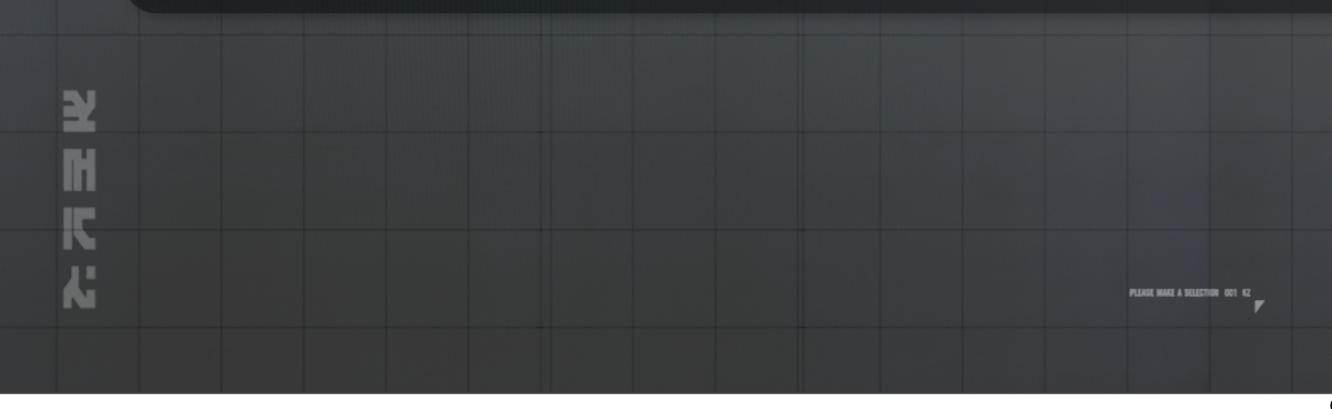
- But they're here and if you invest in them you'll get payoff in the future

- If you don't the problem won't go away, yes it's hard

- But if you embrace them you'll at least get the benefit (on all platforms)

## TREAT CPU POWER AS A CLUSTER

- Many separate equal resources
- Think in workloads / jobs
- Build latency into algorithms
- Favor computation-intensive code
- Avoid random memory accesses, globals



Notes:

: 1

003. X H

002. KZ

- Makes it easier to think about how to schedule things

- Excessively parallel is something we already know, use that experience

## DON'T OPTIMIZE TOO EARLY

Blocking DMA is just as expensive as a cache miss  $\bullet$ 

PLEASE MAKE A SELECTION 001 KZ

64

- You can always low-level optimize later •
- Don't re-write systems! ightarrow
  - **Re-factor them in-place**
  - Work incrementally  $\bullet$
  - Don't port your spaghetti code •

Notes:

- Optimized code is difficult to maintain

#### Our approach:

ł

አ

003. X L

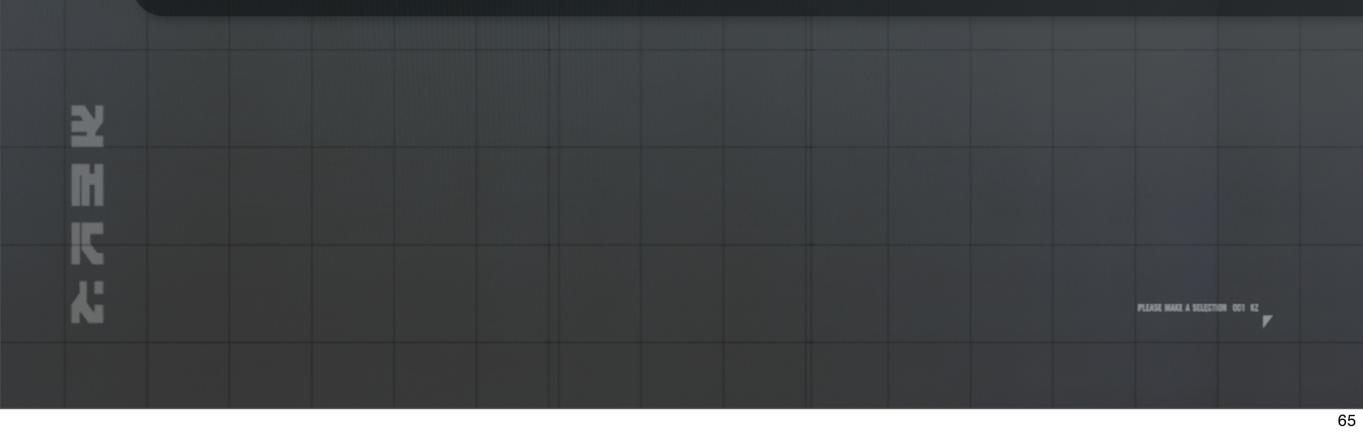
002. KZ

- If if it runs fine on the PPU -> DON'T port it
- If you get it on the SPU -> COOL!
- If it's slow but you don't stall on it -> DON'T optimize it

In general: - BE LAZY!!

## FOCUS ON YOUR GAME

- SPUs can add a lot to your game
- Do things you didn't think were possible
- Takes a lot of effort to get right
- So choose the things that will matter!



#### Notes:

. 6

003. X H

002. KZ

7

- Almost too simple of a message
- But can't stress this enough
- Don't just port anything
- Think:
  - Will gamers notice this?
  - Improve my MetaCritic score?
- SPUs helped define the look and feel of Killzone 2 - What will they do to *your* game?

## RECOMMENDATIONS

- Invest in the Future
- Treat Your CPU Power as a Cluster
- Don't Optimize Too Early
- Focus on Your Game



003. X H 2

and the Market

PLEASE MAKE A SELECTION OOT KZ



002. KZ

## Thank You for Listening Any Questions?

¥			
M			
л Ц			PLEASE MAKE A SELECTION 001 KZ

Notes:

- Run around and find me

- Up for sharing experiencing or code

67